

Advanced Parallel Programming

Basic MPI-IO Calls

Dr David Henty
HPC Training and Support Manager
d.henty@epcc.ed.ac.uk
+44 131 650 5960

Overview



- Lecture will cover
 - MPI-IO model
 - basic file handling routines
 - setting the file view
 - achieving performance

Comparing MPI-IO and Master IO



- Have so far defined datatypes appropriate for each process
 - and used them to do multiple sends from a master
- This requires a buffer to hold entire file on master
 - not scalable to many processes due to memory limits
- MPI-IO model
 - each process defines the datatype for its section of the file
 - these are passed into the MPI-IO routines
 - data is automatically read and transferred directly to local memory
 - there is no single large buffer and no explicit master process

MPI-IO Approach



- Four stages
 - open file
 - set file view
 - read or write data
 - close file
- All the complexity is hidden in setting the file view
 - this is where the derived datatypes appear
- Write is probably more important in practice than read
 - but exercises concentrate on read
 - makes for an easier progression from serial to parallel IO examples

Opening a File



```
MPI_FILE_OPEN(COMM, FILENAME, AMODE, INFO, FH, IERR)
CHARACTER*(*) FILENAME
INTEGER COMM, AMODE, INFO, FH, IERR
```

- Attaches a file to the File Handle
 - use this handle in all future IO calls
 - analogous to C file pointer or Fortran unit number
- Routine is collective across the communicator
 - must be called by all processes in that communicator
- Access mode specified by amode
 - common values are: MPI_MODE_CREATE, MPI_MODE_RDONLY,MPI MODE WRONLY, MPI MODE RDWR



Must specify create as well as write for new files

```
int     amode = MPI_MODE_CREATE | MPI_MODE_WRONLY;
integer amode = MPI_MODE_CREATE + MPI_MODE_WRONLY
```

will return to the info argument later

Closing a File



```
MPI_File_close(MPI_File *fh)
MPI_FILE_CLOSE(FH, IERR)
INTEGER FH, IERR
```

- Routine is collective across the communicator
 - must be called by all processes in that communicator

Reading Data



```
MPI_FILE_READ_ALL(FH, BUF, COUNT, DATATYPE, STATUS, IERR)
INTEGER FH, COUNT, DATATYPE, STATUS(MPI_STATUS_SIZE), IERR
```

- Reads count objects of type datatype from the file on each process
 - this is collective across the communicator associated with fh
 - similar in operation to C fread or Fortran read
- No offsets into the file are specified in the read
 - but processes do not all read the same data!
 - actual positions of read depends on the process's own file view
- Similar syntax for write

Setting the File View



- **disp** specifies the starting point in the file *in bytes*
- etype specifies the elementary datatype which is the building block of the file
- filetype specifies which subsections of the global file each process accesses
- datarep specifies the format of the data in the file
- info contains hints and system-specific information see later

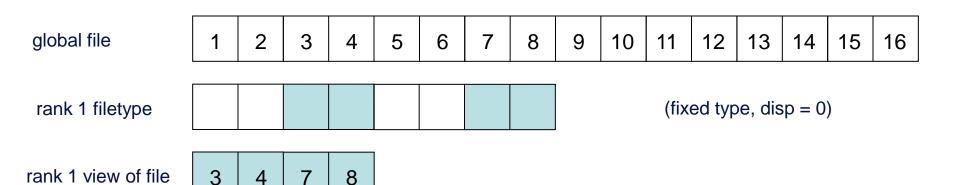
File Views



- Once set, the process only sees the data in the view
 - data starts at different positions in the file depending on the displacement and/or leading gaps in fixed datatype
 - can then do linear reads holes in datatype are skipped over

4	8	12	16
3	7	11	15
2	6	10	14
1	5	9	13

rank 1	rank 3
(0,1)	(1,1)
rank 0	rank 2
(0,0)	(1,0)

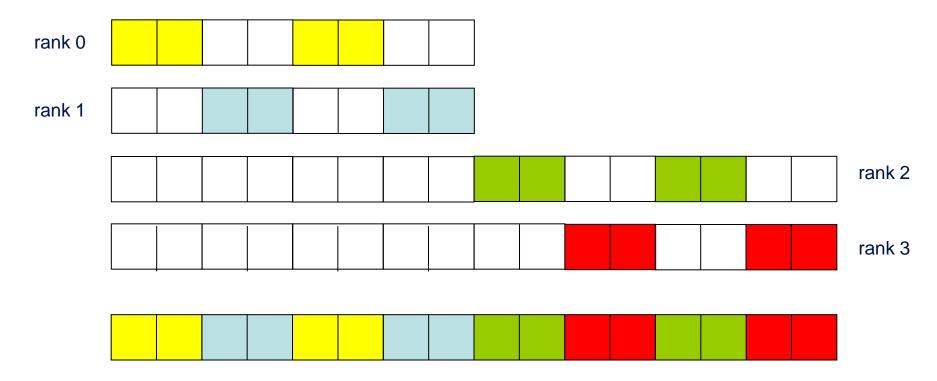


Filetypes Should Tile the File



4	8	12	16
3	7	11	15
2	6	10	14
1	5	9	13

rank 1	rank 3
(0,1)	(1,1)
rank 0	rank 2
(0,0)	(1,0)



Data Representation



- datarep is a string that can be
 - "native"
 - "internal"
 - "external32"
- Fastest is "native"
 - raw bytes are written to file exactly as in memory
- Most portable is "external32"
 - should be readable by MPI-IO on any platform
- Middle ground is "internal"
 - portability depends on the implementation
- I would recommend "native"
 - convert file format by hand as and when necessary

Choice of Parameters (1)



- Many different combinations are possible
 - choices of displacements, filetypes, etypes, datatypes, ...
- Simplest approach is to set disp = 0 everywhere
 - then specify offsets into files using fixed datatypes when setting view
 non-zero disp could be useful for skipping global header (eg metadata)
 - disp must be of the correct type in Fortran (NOT a default integer)
 - CANNOT specify '0' for the displacement: need to use a variable

```
INTEGER(KIND=MPI_OFFSET_KIND) DISP = 0
CALL MPI FILE SET VIEW(FH, DISP, ...)
```

- I would recommend setting the view with fixed datatypes
 - and zero displacements

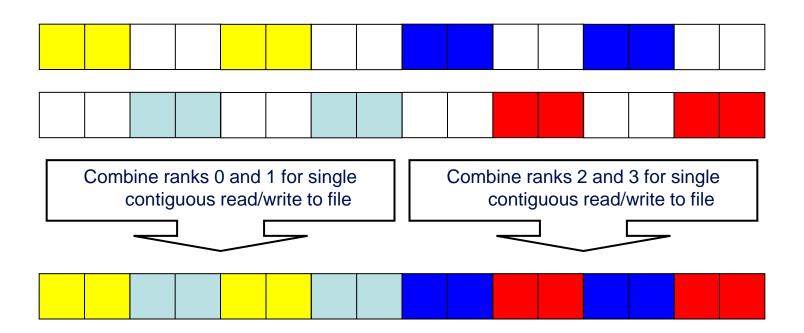
Choice of Parameters (2)



- Can also use floating datatypes in the view
 - each process then specifies a different, non-zero value of disp
- Problems
 - disp is specified in bytes so need to know the size of the etype
 - files are linear 1D arrays
 - need to do a calculation for displacement of element of 2D array
 - something like i*NY + j (in C) or j*NX + i (in Fortran)
 - then multiply by the number of bytes in a float or REAL
- Using vector types and displacements is one of the exercises
- etype is normally something like MPI_REAL or MPI_FLOAT
 - datatype in read/write calls is usually the same as the etype
 - however, can play some useful tricks (see extra exercises re halos)



- For read and write, "_all" means operation is collective
 - all processes attached to the file are taking part
- Other IO routines exist which are individual (delete "_all")
 - functionality is the same but performance will be slower
 - collective routines can aggregate reads/writes for better performance



INFO Objects and Performance



- Used to pass optimisation hints to MPI-IO
 - implementations can define any number of allowed values
 - these are portable in as much as they can be ignored!
 - can use the default value info = MPI INFO NULL
- Info objects can be created, set and freed
 - MPI Info create
 - MPI Info set
 - MPI Info free
 - see man pages for details
- Using appropriate values may be key to performance
 - e.g. setting buffer sizes, blocking factors, number of IO nodes, ...
 - but is dependent on the system and the MPI implementation
 - need to consult the MPI manual for your machine
 - on ARCHER, easier to tune Lustre file system than use MPI-IO hints



MPI-IO calls deceptively simple

- User must define appropriate filetypes so file view is correct on each process
 - this is the difficult part!

- Use collective calls whenever you can
 - enables IO library to merge reads and writes
 - enables a smaller number of larger IO operations from/to disk