Compilers

Algorithms to executables



Outline

- What does compiling mean?
 - Where do libraries come in?
- Anatomy of a compiler
- Compiler "optimisations"
- Can the compiler parallelise my code?
- Why are there differences in compilers?
 - On ARCHER we have the Cray, Intel and GNU compilers



Compiling

What does compiling mean?



Compiling Overview

- HPC programs are usually written in a high-level, humanreadable language.
 - Almost always Fortran, C, or C++ ("99%" of all HPC applications)
 - Rarely something else
- Processors execute machine code (via instruction sets)
- Compilers convert high-level source code into machine code.
 - Also incorporate functionality from external libraries
 - Usually try to optimise the code produced so that it runs as fast as possible on the processors



Libraries

- Libraries provide functionality that is common across multiple programs
 - Low level e.g. filesystem access. Usually not interesting to users
 - Optimised numerical operations e.g. linear algebra, Fourier transformations
 - Communications and parallelism e.g. Message Passing Interface (MPI), OpenMP
- The compiler combines the code in these libraries with the code generated from the user's program to produce the final executable.
 - Linking at run time is also possible known as dynamic linking (or shared libraries).

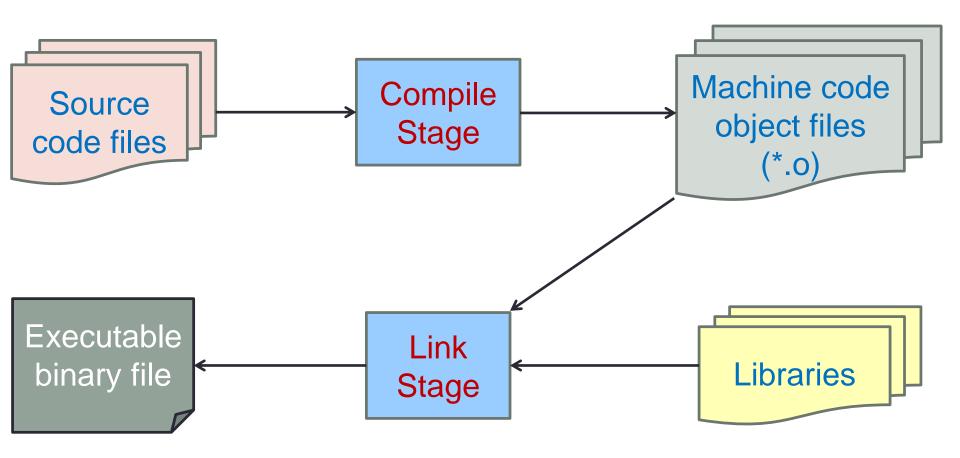


Anatomy of a compiler

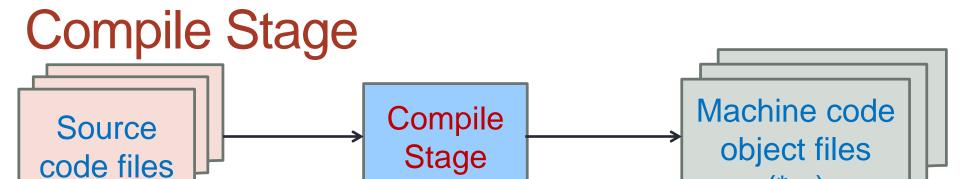
How does it actually work?



Compiler Flow








- Operates on individual source code files
- Transforms high level source to machine code
 - Produces object files usually one object file per source file
- Error and warning checking performed
- Optimisations are performed
 - More on optimisations later
- Actually consists of a number of sub-stages
 - Details are beyond this course



(*.0

Compiler Flow





Link Stage

- Object files are combined (*linked*) to produce the actual application
 - Application is an executable binary file
- Any library code required by the application is also linked at this stage
- Two forms of linking:
 - Static All code is combined into a single executable file
 - Dynamic Code from libraries is not combined into executable file, instead this code is called and executed dynamically when the executable is run



Illustration of library linking

Program A
Static libraries (*.a)

Program B

Static libraries

(*.a)

Static linking at compile time, executable contains the libraries

Program A

Program B

Dynamic libraries (*.so)

Dynamic linking at runtime, no libraries contained in the executable and these are loaded in when the program runs



Compiler optimisations

What do they do? When should/shouldn't I use them?



Optimisation

- Compiler will try to alter code so it runs more quickly
 - This can be done at a number of levels (high-level, assembly code, machine code) and can include the reordering of operations
- Note: although these are called optimisations, this is a misnomer
 - Resulting code is never optimal
 - Seldom any iterative process
 - Seldom any attempt to quantify effect of any transformations
 - Usually a predetermined sequence of transformations that is known to produce performance gains for some codes.



Optimisation strategies

- Loop index reordering
 - To match memory layout or make more effective use of the cache
- Loop unrolling
 - Reduces the number of (or avoids) termination checks & jumps
- Use of fast mathematical operators
 - Non IEEE compliant mathematical operations can speed up arithmetic
 - But can no longer be sure the answer is reproducible or correct (as disables correctness checking.)
- Function in-lining
 - Avoiding a function call
- Operation reordering to allow for cache reuse



When to use optimisation

- Simple answer: always
- You should always use the performance gains given by optimisation
- If you are debugging then you usually switch optimisation off to ensure that the statements are being executed in the order you specified
- Compilers commonly combine optimisations into different levels
 - O0, O1, O2, O3 ← where 0 is no optimisation and 3 the most extreme
 - Other optimisations (such as Os for executable size.)



A warning on optimisation

- Some optimisations can change the order of calculations
 - Which means that your code might produce slightly different results with or without that optimisation enabled.
 - When enabling new optimisations it is always worth ensuring that the code still produces "correct" results
- If you suspect that compiler optimisations are causing a problem you can turn them off gradually
 - All good compilers allow the specification of a range of optimisation levels so you can turn it off gradually
 - An easy initial test is to reduce the optimisation level, i.e. to go from O3 to O2



Cray, Intel and GNU compiler flags

Feature Cray Intel	GNU
	folyment was all
Listing -ra (fnt) -opt-report3 -hlist=a (cc/CC)	-fdump-tree-all
Free format (ftn) -f free -free	-ffree-form
Vectorization By default at -O1 and above By default at -O2 and above	By default at -O3 or using -ftree-vectorize
Inter-Procedural Optimization -hwp -ipo	-flto (note: link-time optimization)
Floating-point optimizations -hfpN, N=04 -fp-model [fast fast=2 precise except strict]	-f[no-]fast-math or -funsafe-math-optimizations
Suggested Optimization (default) -O2 -xAVX	-O2 -mavx -ftree-vectorize -ffast-math -funroll-loops
Aggressive Optimization -O3 -hfp3 -fast	-Ofast -mavx -funroll-loops
OpenMP recognition (default) -fopenmp	-fopenmp
Variables size (ftn) -s real64 -s integer64 -real-size 64 -integer-size 64	-freal-4-real-8 -finteger-4-integer-8
Debugging -g -g	-g



Compilers and parallelisation

Can compilers parallelise my code?



Compiler parallelisation

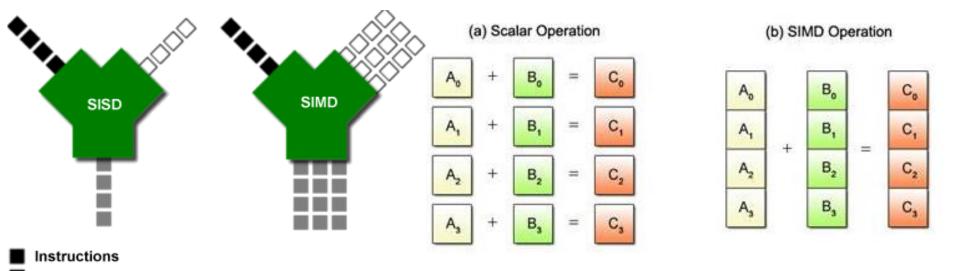
- They cannot (yet) produce the general, high-level parallelism required for scaling on multiple cores or nodes
 - Compilers do not have the holistic view required to produce this level of parallism
 - Data parallelism is usually easier to produce automatically than task parallelism
 - Attempts have been made but with limited success so far.
- However, compilers often make a good job of automatically parallelising floating point operations at the CPU instruction level



Compiler parallelisation

Results

- Compilers can produce parallel (or vector) instructions
 - Makes use of "SIMD" (Single Instruction, Multiple Data) instructions available on processor cores' floating point units.





Different compilers

Why are there differences between compilers?



Standards and implementations

- Compilers implement the behaviour specified in agreed standards for languages
 - Multiple standards exist and change over time
 - Standards cannot cover all cases and can contain ambiguities
 - Some details are left unspecified
- Wherever the standard is not clear it is up to the compiler architects to select the behaviour
 - Leads to differences between compiler implementations
 - Facilitates or hinders different optimisation possibilities
- Some compilers are open source (GNU), others commercial (Intel) and can take advantage of detailed knowledge about hardware behaviour



Summary



Summary

- The compiler is a hugely important part of the HPC workflow
- Correct usage can provide significant performance benefits
 - With some caveats
- It is important to be aware of the differences between compilers and whether your code requires a specific compiler

