A Few Things

Design



Reusing this material



This work is licensed under a Creative Commons Attribution-NonCommercial-ShareAlike 4.0 International License.

http://creativecommons.org/licenses/by-nc-sa/4.0/deed.en_US

This means you are free to copy and redistribute the material and adapt and build on the material under the following terms: You must give appropriate credit, provide a link to the license and indicate if changes were made. If you adapt or build on the material you must distribute your work under the same license as the original.

Note that this presentation contains images owned by others. Please seek their permission before reusing these images.





Looking at Design





Motivation

- Is there a 'Software Crisis'?
- Many software projects are unsatisfactory
 - lots fail to meet their design goals
 - lots exceed budget or time constraints significantly
 - some are total disasters and are abandoned at huge cost
 - see Computer Weekly for regular examples of software disasters
 - often paid for by the taxpayer!
 - e.g. air traffic control, health software, passport office
- Many reasons for software project failure
 - but good software design is a critical weapon against such problems





Design Goals

- Functional goals
 - 'what it does'
 - e.g. the item must transport at least one person
 - e.g. the item must allow someone to stay warm in winter
- Performance goals
 - 'how well it does it'
 - e.g. the item must have a top speed of at least 30 mph
 - e.g. the item must not be heavier than 0.25 kg
- A 'good' final item is one which satisfies the design goals





The Big 3 Design Criteria

- 1. Detail
 - how approximate is the design?
- 2. Intersection
 - how much common ground is there between the design and a good final item?
- 3. Merit
 - how many desirable properties does the design have?

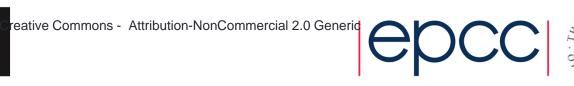




Peelers









Windows OS

Start









Design Merit

- Pick any 3 items ('real-world' or software) which have impressed you in some way
- What desirable properties did they have?







- Now pick any 3 items ('real-world' or software) which did not impress you
- What didn't you like about them?





Early Design

- What happens if the last design before coding is poor or non-existent?
 - you' II be coding without a clear idea of what you' re trying to achieve and why and how
 - you'll be moving to fiddly detail before getting the basics sorted
 - You need to walk before you run
 - you'll hit problems continuously, and fixing them will be costly
 - The later a change is, the more expensive
 - everything will take longer and the outcome will be poorer
 - A big reason for failure and overspending





Early Design

- 1. Requirements Capture
 - "what exactly is the problem we' re trying to solve?"
 - analyse the problem and establish the design goals
 - results in a requirements document
- 2. Functionality Design
 - "what's the solution going to do?"
 - functionality and user interface
 - results in a functional specification document
- 3. System Design
 - "how's it going to do it?"
 - system architecture and detailed design to some level
 - results in a system design document





Requirements Capture

- "What exactly is the problem we' re trying to solve?"
- Aim to produce a Requirements document including:
 - Problem Statement
 - Functional Goals
 - Basic
 - Secondary
 - Enhancements
 - Performance Goals
 - Non-functional Requirements





Obtaining Information

- Who is your 'customer'?
 - external organisation
 - internal department
 - funding body
 - research colleague



- focus on whoever gives the 'thumbs-up' at the end
- Use all appropriate means to probe for accurate detailed information about the problem
 - face to face discussions
 - observation of existing system (if any)
 - study of existing documentation (if any)
 - questionnaires





The Unreliable Narrator

- Customers are like unreliable narrators in novels
 - you may get a mixture of truths, half-truths and outright falsehoods!
 - you may get conflicting information
 - particularly when several people have a say
 - information may be withheld (inadvertently or otherwise)
- But if the software solves the wrong problem, the customer will blame you!
- So try to untangle the requirements mess as early as possible
 - probe into the dark corners
 - overturn the stones









Cans of Worms

- Retailer: "I want a simple program to print out reports of all my current stock"
 - what's the input data?
 - how's it going to be entered? manually? bar-code swiping?
 - how is the stock data to be stored?
 - what sort of reports do you want? sorted? grouped?
 - how often do you want them generated?
 - what if it takes 5 minutes to generate? is that too long?
 - do you really mean print to a printer or to the screen?
 - what if there are reams and reams of it?





The Underlying Problem

- The customer's perception of the problem may not reflect the real underlying problem!
 - what the retailer really wanted to know was "Do I have a TX354-2 out the back?"
 - he was going to manually scan through the list of stock until he came to TX354-2 in the part number column
 - the underlying problem was the ability to query a stock database
- Need to understand the underlying business or technical problem that needs to be solved





Task

- You are asked to create a player trade analysis program from scouts, coaches and front office staff in basketball.
- The users want to be able to look at any data for a player including motion data and try to predict how they would fit in with the plans for the current team.
- This has to make use of NBA statistics available to teams and public.
- What questions do you ask?
- What else might you do?
- Who do you look at?





Requirements Summary

- Gather the information you need
- Resolve conflicts and inconsistencies
- Write a clear and concise Requirements document
- Seek the customer's approval of the document before proceeding





Functionality Design

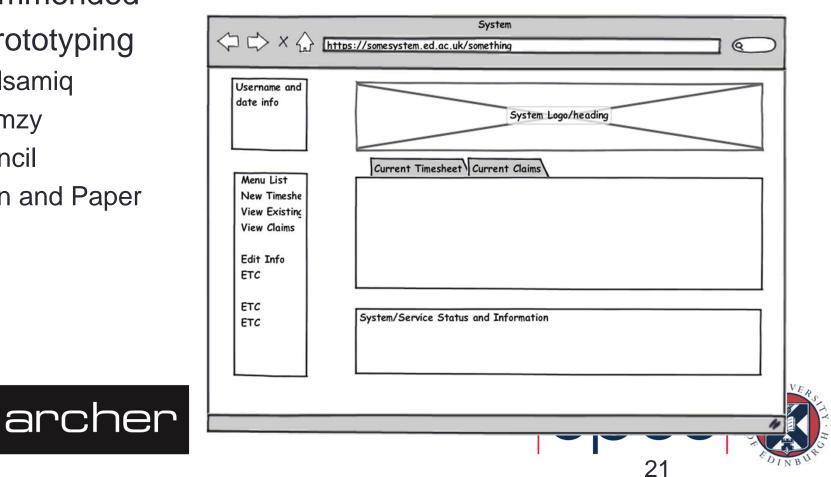
- "What's the solution going to do?"
 - design the *behaviour* of a system which would satisfy the requirements
 - propose a software solution without worrying unduly (yet) about how to build it
- Aim to produce a Functional Specification document including:
 - the main features of the user interface
 - and how the user will interact with the UI to achieve their tasks (use model)
 - the input data
 - and how the system will modify it
 - the main functionality
 - and how it will operate on the data in order to satisfy the requirements





User Interface Design

- Different user interfaces for different applications
- Designing the main features of the UI early on is highly recommended
- UI prototyping
 - Balsamiq
 - Lumzy
 - Pencil
 - Pen and Paper



User Interface Design

- May have to cater for different types of users
 - novice users may want to be hand-held through it
 - expert users usually want to whiz through it with as few mouse clicks as possible
- UI conventions have evolved over the years
- Save your originality for devising intuitive ways or orspraying data specific to your application domain





OK

Cancel

Use Model

- How will the user accomplish their tasks through the user interface?
 - consider the various 'flows' through the software
 - document the sequences of UI interactions necessary
 - show what happens to the user's data (files) on the way
- Can be very helpful
 - for clarifying your own ideas about how the system will behave
 - for describing to the customer how it will behave





Emphasis on Data

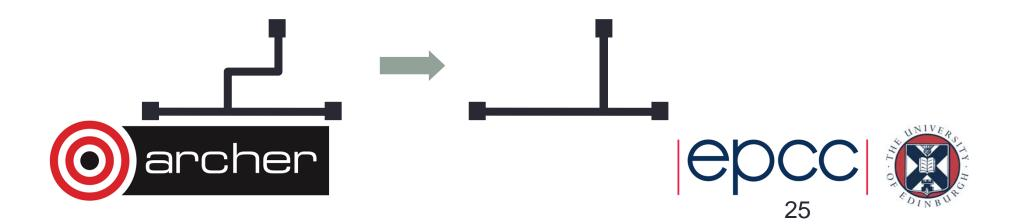
- In general, customers understand their data
 - it's important and precious to them
- So communicate with them in terms of things they understand
- Show them:
 - what you think their data is
 - what you' re going to do to their data
 - what new data you' II leave them with at the end of the day
 - what hoops they' II have to jump through to get it
- And they' II tell you if it's a system they want





Main Functions

- What are the main functions of the system?
- For each main function describe the following:
 - its behaviour
 - its input and output data
 - how the data is modified by the function
- Use pictures and examples wherever possible
 - saves lots of typing, aids understanding
 - e.g. a "dog-leg removal" function in a chip layout program



Design Evolution

- Designing involves two main things:
 - 1. having ideas
 - 2. realising they' re rubbish (and why they' re rubbish)
- Iterative refinement
 - try not to fall in love with your first idea
 - through perseverance and cunning you may come up with a valuable simplification
- Encourage 'off the wall' thinking





Design Evaluation

- Detail
 - have you described the functionality in sufficient detail for it to be meaningful?
 - "and there will be a graphical user interface" is not sufficient detail!
- Intersection
 - will the functionality that you' ve described satisfy the design goals?
 - does your functionality solve the right problem?
 - is the functionality consistent and coherent?
- Merit
 - does the behaviour you' ve described have desirable properties?
 - is the system as simple as possible?
 - is it intuitive?






Design Evaluation

- Probing to the next level of detail beyond the level you' re documenting can be very useful
 - helps establish the quality of what you are documenting
- E.g. "the interpolation facility will operate on the curve data which is passed in"
 - sounds fine
 - but on probing to the next level of detail you discover that the interpolation facility also needs a point at which to interpolate the curve
 - where's this point going to come from?
 - oops inconsistency exposed
 - much cheaper to fix it sooner than later





Functional Design Summary

- Design the behaviour of your solution
 - and prototype the user interface if possible
- Iteratively evolve and improve the design
 - focus on the critical features first
- Try to gain confidence in its quality
 - evaluate it and get someone else to review it
- Write a clear and concise Functional Specification document describing it
- Again seek document approval from the customer





System Design

- "How's the solution going to work?"
 - how will the documented behaviour be realised in software?
- Aim to produce a System Design document including:
 - system architecture
 - how the system will be composed of smaller components or modules
 - component descriptions
 - responsibilities and interfaces
 - where will the main functions reside?
 - main data structures and algorithms
 - solutions to key technical problems
 - enough detail that moving to code doesn't seem like a huge step!





Components

- Why has this component been defined?
 - what's its purpose?
 - ensure the component has clear goals and responsibilities
- Which of the component's functions will form the interface to the outside world?
- Which of the main functions will reside in this component?





Components

- How will the component's data be modeled in software?
 - arrays, records, structs, objects?
 - what will they contain?
 - what's the lifetime of the data?
 - who's responsible for the creation / destruction of which data?
- What are the main algorithms and how will they be implemented?
 - give pseudo-code if appropriate
 - pseudo-code shouldn't just be verbose normal code!
 - Pseudo-code should help not hinder





Pseudo-Code Example

Graphics update algorithm

```
for each open window, w {
  for each of w's objects, obj {
    if obj has been modified since last redraw then {
      redraw obj
      clear obj's modified flag
    }
}
```





When to Stop?

- When should you stop documenting the system design and actually start coding?
 - tricky matter of judgement
- Things to ask yourself to see if you' re ready
 - are there any parts of the design I'm particularly nervous about?
 - is my vision of the system the same as that of my co-developers?
 - is there enough design detail for coding to be an orderly guided activity?
 - do I think I'm close enough to the top-right corner of the design cube?
- Often worth going to pseudo-code detail for trickier areas first
 - quicker than writing and compiling real code





Write a bit of pseudocode

- Write a piece of pseudocode or other none code based description of an algorithm
- Choose one that you know for example, binary search, quick sort, how to get the mode of an array or other
- Try not to fall into using programming language





System Design Summary

- Design the architecture of the system
- Design the components and their interactions
- Evolve and improve the design
- Check it relates closely to the Functional Spec
- Write a clear and concise System Design document
- Unlike the Requirements and Functionality documents, this is an internal document
 - for the benefit of the developers when they start coding in earnest
 - customer doesn't care how it works as long as it does work





Interim Key Points

- Key Points
 - Design is important and ongoing
 - Only as document heavy as needed
 - Constant Evaluation
 - Talk to Clients
 - Do not overcomplicate





What is a System

- Definitions:
 - A set of things working together as parts of a mechanism or an interconnecting network.
 - A set of principles or procedures according to which something is done
- What do this means for us?
 - Its not enough to work inside the boxes and wires
 - Impact on and of the wider world





Examples of Systems

- A front door
- A calculator
- An air-conditioning system for a house
- A word processor
- An operating system
- Government
- The Internet
- Taxes
- Humans





Characteristics of Systems

- Interconnections
- Complexity
- Size
- Procedures
- Redundancy?
- Safety?





A Task

In small groups, take five minutes to do the following:

- Think of a system
- Describe why it is a system?
- What are its characteristics?
- Which are innate to the system?
- Which are outside influences?





Boundaries and Interactions

- A key characteristic of a system is that it will have input and output beyond itself
- A system is not an isolated thing it needs other things to work
- Where does one system end and another pick up?
 - When the processing becomes the responsibility of another
 - Transference of control
 - Organisation
- What are the interactions of a system?





Interactions

- In System
 - Electronic
 - In Control
- External to System
 - Status
 - Input and Output
 - Interfacing





Interactions

- Consider these systems for what you would think of as interactions
 - World of Warcraft
 - ATM
 - Traffic Monitoring
 - Restaurant
- Discuss one of these in small groups and then summarise the interactions for the rest of the groups





Common High Level Architectures

- layered architectures
- pipe and filter
- shared-data
- Client server
- model-view-controller





Layered Architecture

- System Divided into layers/modules
- Layers provide services to other layers
- Can be open or closed in operation
- Common Layered Architecture:

Presentation Layer

Application Layer

Storage Layer





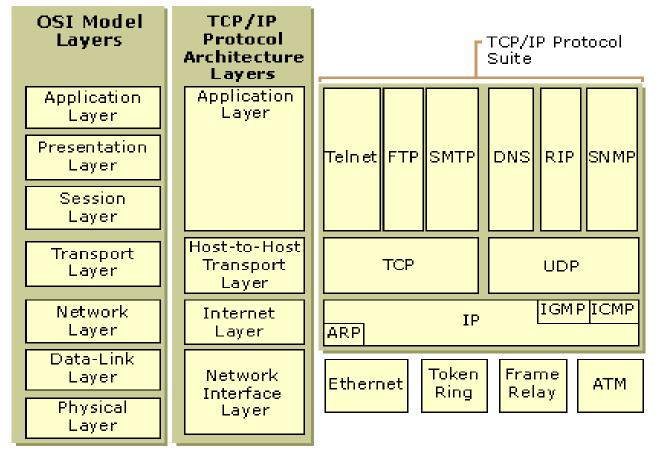
Layers

- Cohesive definition
- Works well with OOP principles
- Useful for decomposing functionality
- Decrease coupling
- Can affect performance
- Debugging can be awkward
- Getting it right is hard





Another Layer Example









Pipe and Filter

"The Pipes and Filters architectural pattern provides a structure for systems that process a stream of data. Each processing step is encapsulated in a filter component. Data [are] passed through pipes between adjacent filters. Recombining filters allows you to build families of related filters."





Pipes and Filters

- Intermediate files unnecessary, but possible
- Flexibility by filter exchange.
- Flexibility by recombination
- Reuse of filter elements.
- Rapid prototyping of pipelines.
- Efficiency by parallel processing.
- Sharing state information is expensive or inflexible.
- Efficiency gain by parallel processing is often an illusion.
- Data transformation overhead
- Error handling.





Shared Data

- Characterised by one or more shared-data stores used by one or more
- Shared-data accessors (i) store, delete, and modify data in shared-data stores and (ii) communicate through shared-data stores only
- Shared-data stores have no knowledge of accessors





Pros and Cons

Pros:

- Accessors, which only communicate through stores, can be independently changed, replaced, added, or deleted.
- The independence of accessors increases program robustness and fault tolerance
- Placing all data in the store makes it easier to secure data and to ensure its quality

Cons:

- Forcing all communication through the store may degrade performance
- If the store fails, the entire program is crippled; this may be a source of unreliability





Client Server

- A server subsystem instance provides services to instances of other subsystem instances (the clients), which are responsible for interacting with the user or other systems
- Client and Server communicate via a defined set of service interfaces
- Client and Server do not have to be implemented in same fashion
- The communication is handled by a protocol
- Service definition is key.





Client-Broker-Server

- Extension to the Client Server
- A Broker sits between the Client and the Server
- The Client only knows about the Broker
- The Server talks via the Broker
- Can be used for load balancing
- Additional Security
- Performance can be affected





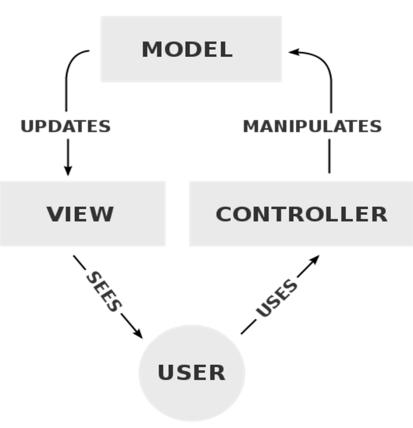
Peer to Peer

- An extension to Client Server
- Clients can be Servers and vice versa
- Increases possibility of deadlocks
- complicates the control flow
- Allows greater flexibility













Outside the Computer – Still a System

- Systems are not all in one place
- Need to take into account:
 - Common Practice
 - Legal
 - Reporting
 - Human Factors
 - Non-computable elements
- Even if you don't write/develop/suggest something, it can still be in the system





Where do you stop?

- A difficult question
 - Too soon system is incomplete and useless
 - Too late system is over-engineered, too expensive, corrupts work practices
- Stop once you get to where the client or user is telling you to stop
- Stop once you get to the point where you are making business decisions





A Task

- Create a high level design for one of the following:
 - Fantasy Sports Provider
 - House Automation
 - E-Learning Platform
 - Museum or Art Gallery Archive and Access
 - Online Shop (Amazon or similar)

 Do this in groups and be prepared to summarise for everyone your designs.



