







# Implementation of multi-level contact detection in granular LAMMPS to enable efficient polydisperse DEM simulations

Tom Shire (University of Glasgow) Kevin Hanley (University of Edinburgh) Kevin Stratford (EPCC)

20<sup>th</sup> March 2019

ARCHER-funded project to improve contact detection for polydisperse materials in Granular LAMMPS


- Motivation and current methods
- Improved method (Hierarchical Stencil)
- Parametric studies



## **Micromechanics**

#### **DEM: Discrete Element Modelling**

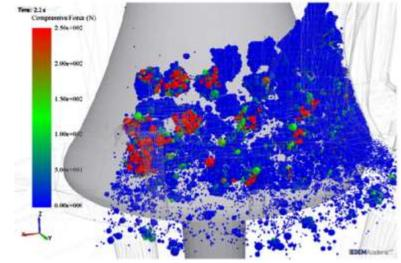
- Models collection of individual grains
- Developed in 1970s, but use increasing with computer power
- •Allows micro-scale mechanisms to be observed




# Polydisperse granular materials

Polydisperse granular materials occur in many important natural and industrial processes including:

- Geotechnical engineering
  - Natural soils with wide range of particle sizes
  - Sand particle crushing during foundation installation
- Minerals processing (crushing and segregation in grinders)
- Avalanches and landslides
- Fluidised beds



Weerasekara et al. (2013)

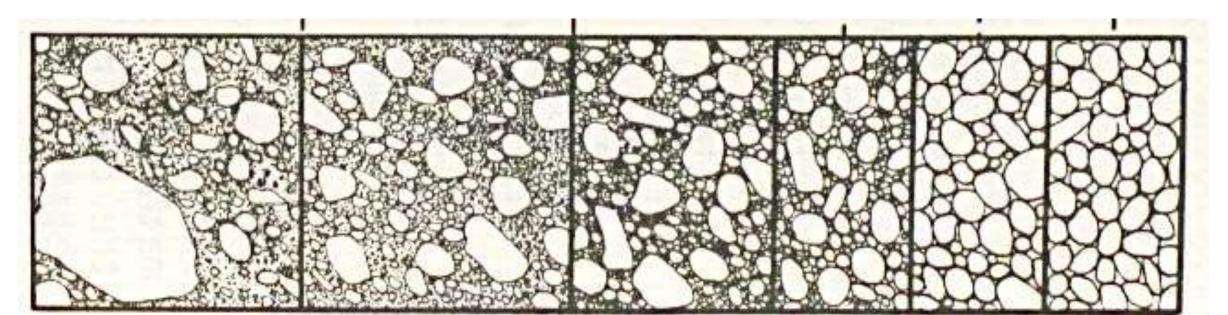


## **Polydisperse granular materials**

Effect of polydispersity (i.e. a wide range of particle sizes) has only recently started to be considered with discrete element modelling

Polydisperse DEM – much more time consuming:

- More particles required
- Traditional contact detection much slower for polydisperse

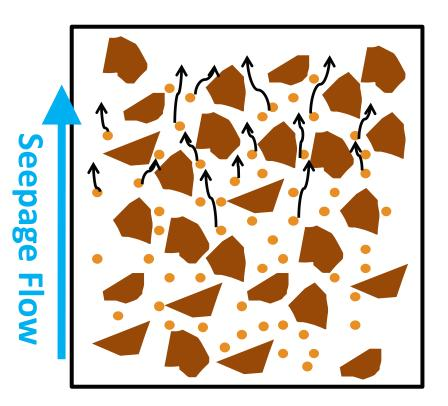



#### **Context: Suffusion**

Form of erosion in gap graded soils

Fine fraction eroded by seepage; Coarse fraction stays in place

Erosion of fines at low hydraulic gradients ( $i = \Delta h/L$ )






**Gouhou Dam, China (1993):** 71m High; 300 Deaths

#### **Context: Suffusion**

#### Coarse particles transfer stress, fines loose and under reduced stress

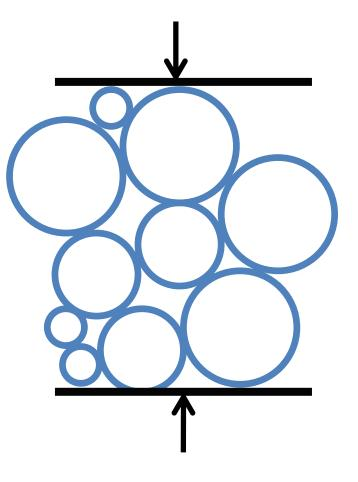
- DEM used to analyse stress in coarser and finer fraction (effect of fabric)
- DEM-CFD used to model initiation of suffusion
- Such soils are highly polydisperse: real rockfill dam materials can be R<sub>max</sub>/R<sub>min</sub> ≈ 10000+



# DEM

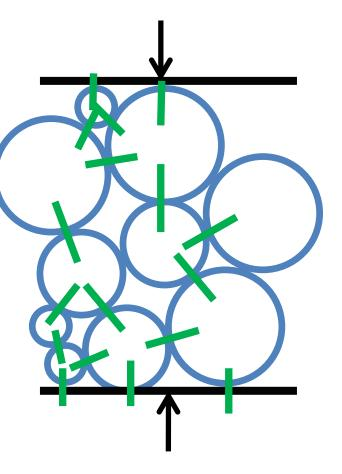
- Most geomechanics codes based on Distinct Element Method: Cundall and Strack (1979)
- Consider only coarse particles (>100µm):
  - Body forces dominate
- LAMMPS contains a popular DEM package for use with HPC systems
  - Highly efficient for massively parallel simulations

Initial information:Particle geometry, densityOther geometry e.g. wallsContact model

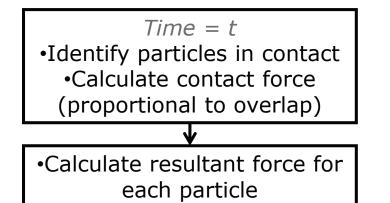


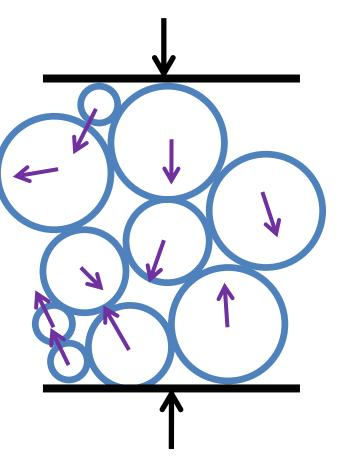
Initial information:Particle geometry, densityOther geometry e.g. wallsContact model

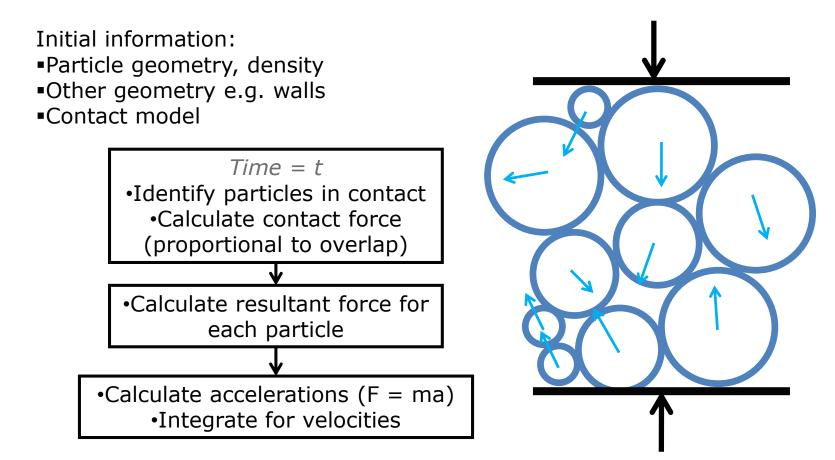
*Time = t*Identify particles in contact
Calculate contact force (proportional to overlap)



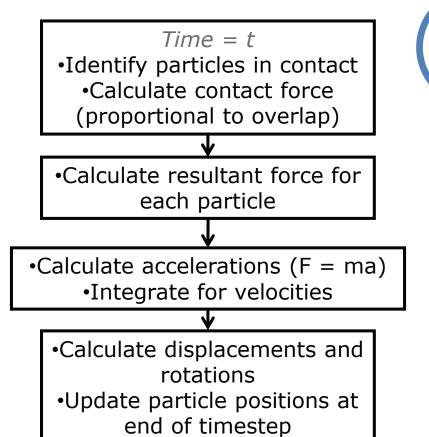
Initial information:Particle geometry, densityOther geometry e.g. wallsContact model

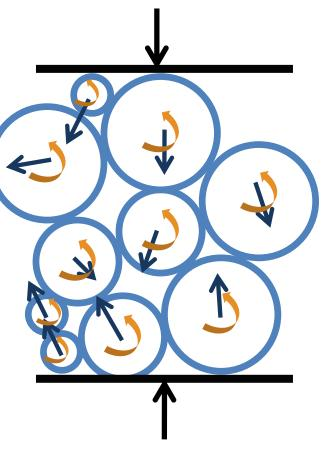


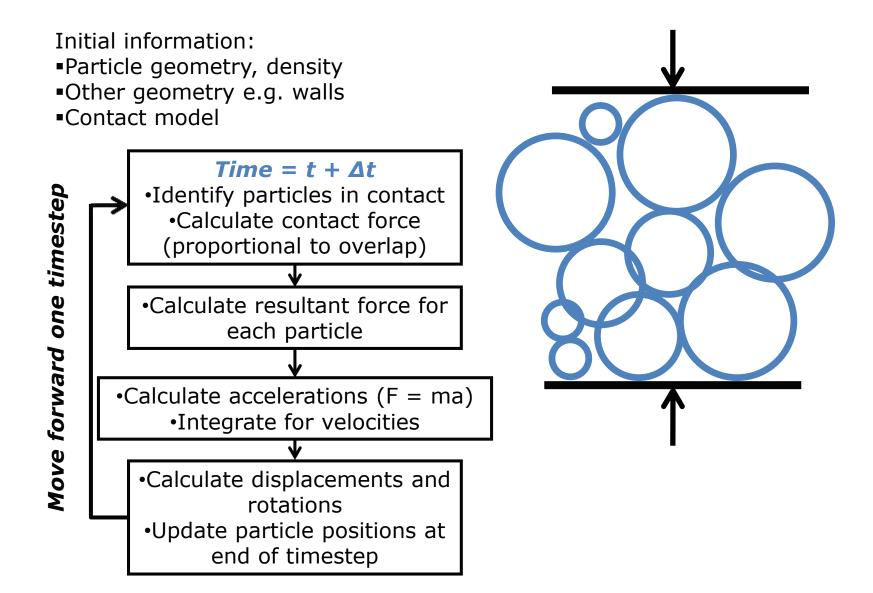


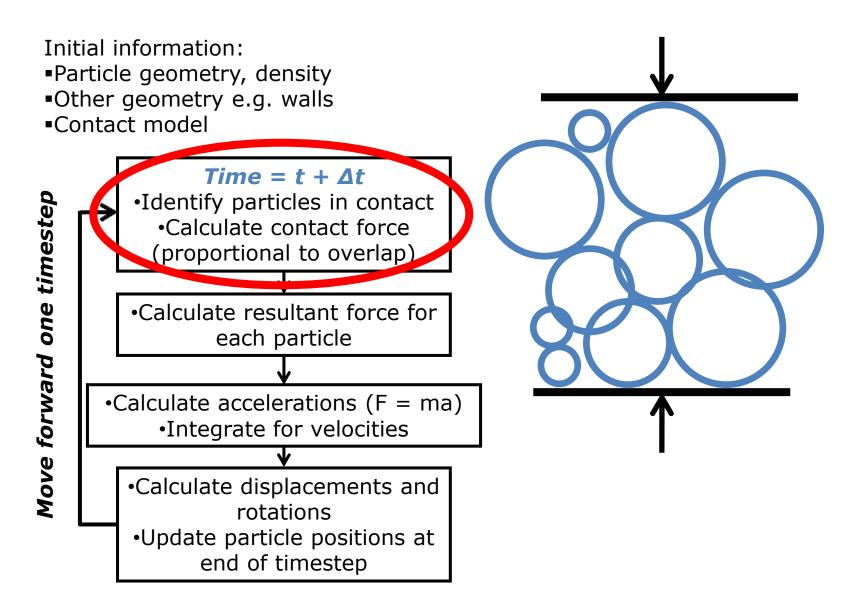


Initial information:Particle geometry, densityOther geometry e.g. wallsContact model









#### **Contact detection**

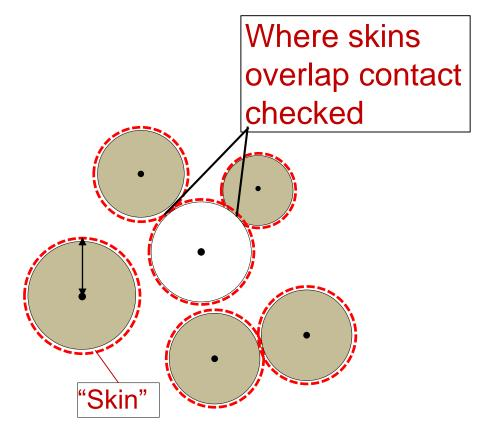
#### Neighbour lists

Each particle has a surrounding "*skin*" (perhaps ~ 10% of diameter)

*Neighbour list* stores list of pairs whose skins overlap

At each timestep: check contacts between listed neighbour pairs

Intermittently *rebuild neighbour list* as particles move

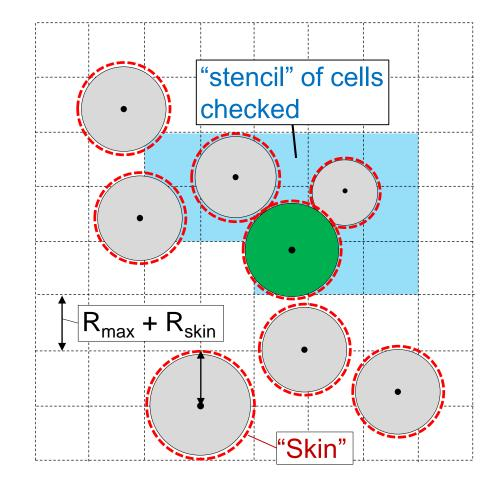


#### **Contact detection : link-cell method**

#### **Building the neighbour list:**

Link-cell method used to avoid checking all particle pairs:

- 1. Link-cells overlain on DEM domain
  - Cell length ~max particle radius
- 2. For a given particle:
  - Check for skin overlaps in "home cell" and surrounding cells
  - Where skins overlap pair added to neighbour list

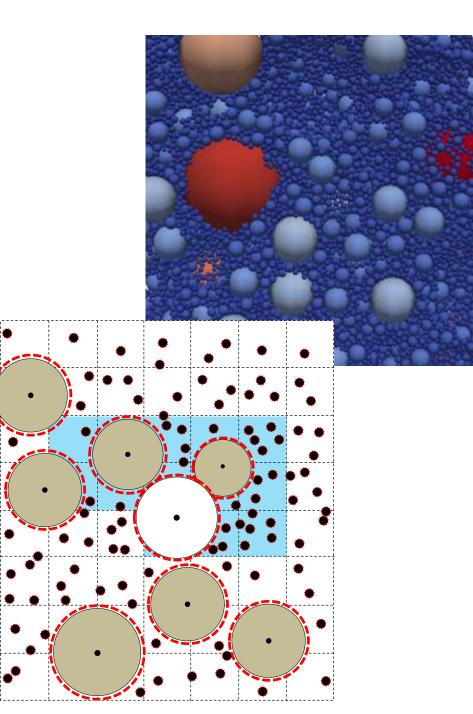


### Drawbacks

Link-cells are efficient for monodisperse DEM

But when for polydisperse DEM neighbour list building becomes prohibitive

Cell size based on R<sub>max</sub> means huge numbers of small particles in each cell



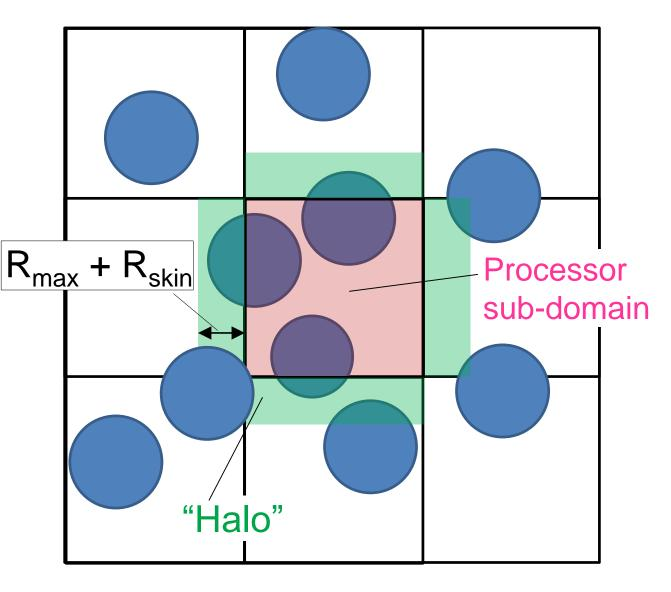
#### **Inter-processor communication**

Spatial decomposition for parallel processing

Communicate particle information across processor sub-domain boundaries

"Halo" across which comm occurs related to  $R_{\text{max}}$ 

Similar drawbacks to link-cells



### **Archer project**

Aims:

- 1. Extend existing contact detection scheme for MD part of LAMMPS (in 't Veld et al, 2008) to work for DEM part
- 2. Demonstrate effectiveness and scaling for large DEM simulations of polydisperse particles on ARCHER
- 3. Release a well-documented version of the implementation into the main version of the open-source LAMMPS code